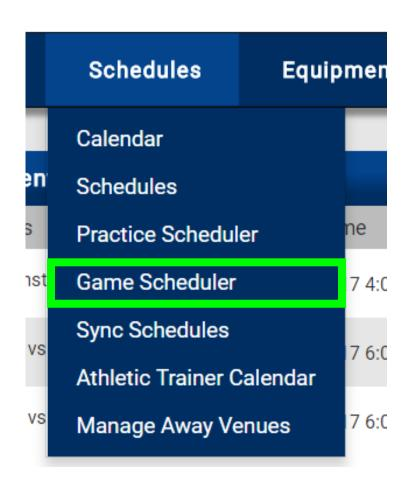


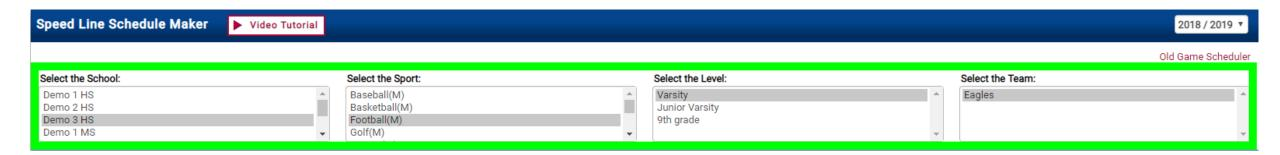
Rank One Sport Game Scheduler Tutorial

To add a new game schedule, hover your mouse over the Schedules Tab

Select <u>Game Scheduler</u> from the drop down menu



Step 1. Highlight your School, Sport, Level, and Team



Step 2. Enter your Advanced Settings. Advanced settings will allow you to enter the Game Start Time, End Time, Default Home Venue, and Game Type for **HOME** games in order to make building your schedule faster!

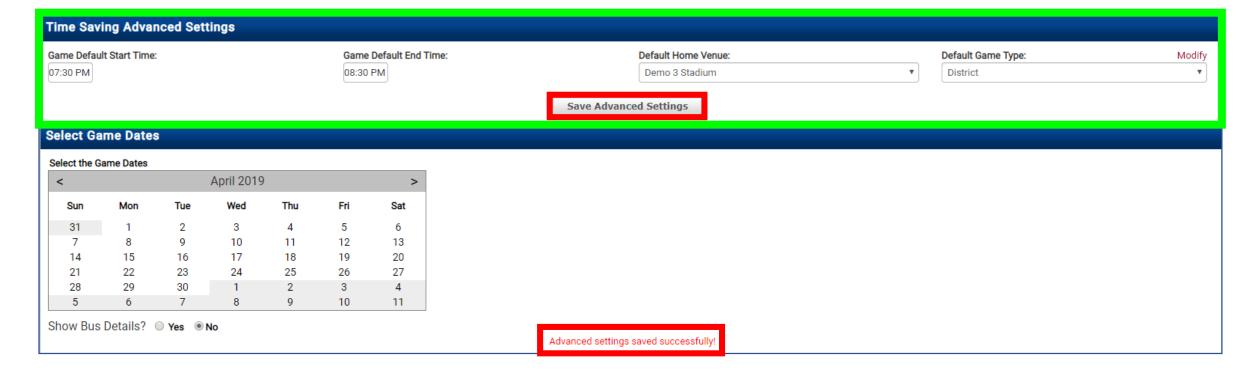
In this example 7:30 p.m. will be set as the Start Time, 8:30 p.m. as the End Time, Demo 3 Stadium as the Home Venue, and District as the Game Type, since these will apply to **most** of the Home games.

After you enter your Advanced Settings, click "Save Advanced Settings" before continuing.

You will see the "Advanced Settings Saved Successfully!" message at the bottom.

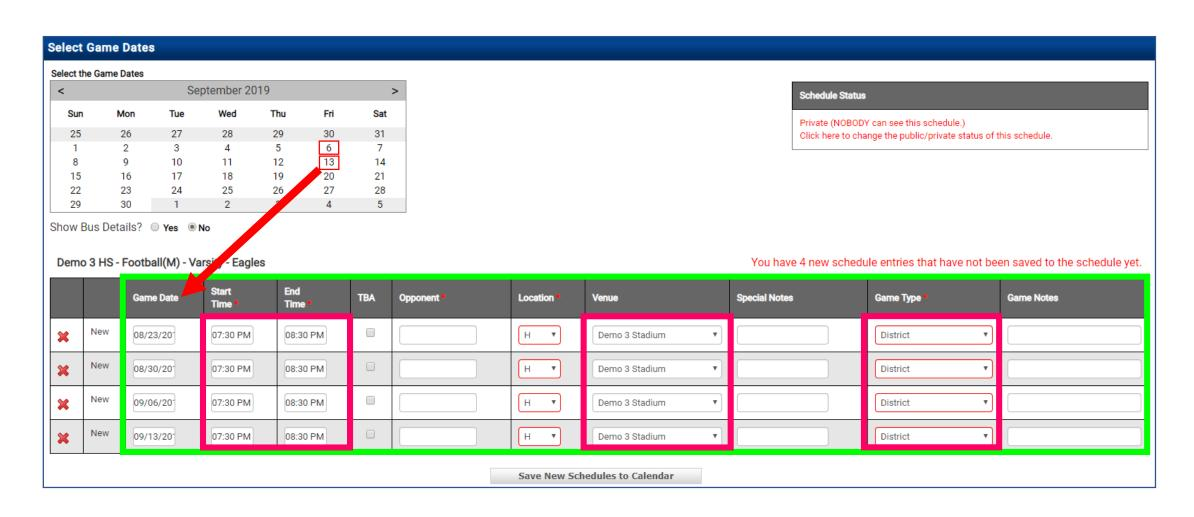
*Note: We suggest leaving the End Time as one hour after the Start Time so that the Facility Management piece can work behind the scenes to ensure you do not double book a venue.

Parents do **NOT** see the End Time on the Game Schedule.



Step 3. Select the Game Dates from the calendar.

*You can select the date *multiple times* if you have more than one game on the same date*
The dates will populate below with your Advanced Settings



To adjust the Start Time highlight the existing data and make the appropriate changes

For example:

Start time is 6:30

type in 0630

(If you do not know the start time check the TBA box)

Click Tab on your keyboard

After you hit Tab, the End Time will automatically default to one hour after the Start Time

We recommend $\underline{\mathsf{NOT}}\,\mathsf{ADJUSTING}$ the End Time

Continue filling in the game details

Demo 3 HS - Football(M) - Varsity - Eagles

		Game Date	Start Time *	End Time *	ТВА
×	New	08/23/20	07:30 PM	08:30 PM	
×	New	08/30/20	07:30 PM	08:30 PM	
×	New	09/06/20	07:30 PM	08:30 PM	
×	New	09/13/20	07:30 PM	08:30 PM	

Demo 3 HS - Football(M) - Varsity - Eagles

		Game Date	Start Time *	End Time *	ТВА
×	New	08/23/20	06:30 PM	07:30 PM	
×	New	08/30/20	07:30 PM	08:30 PM	
×	New	09/06/20	07:30 PM	08:30 PM	
×	New	09/13/20	07:30 PM	08:30 PM	

All information marked with a red * is required!

Type your opponent in the opponent field. If you are playing a tournament or hosting a track meet, type in the Tournament or Meet name Example: Coca-Cola Classic, Mustang Relays, etc....

If you need to change your Location to Away select A, Select H for Home

If the Venue you need is not included in the Venue drop down, you may still schedule the game by selecting the --/-- symbol at the top of the list.

If the Home or Away venue does not populate, please notify an Administrator

Special Notes are for details such as Homecoming, Senior Night, etc.

Special Notes appear in Red on the schedule

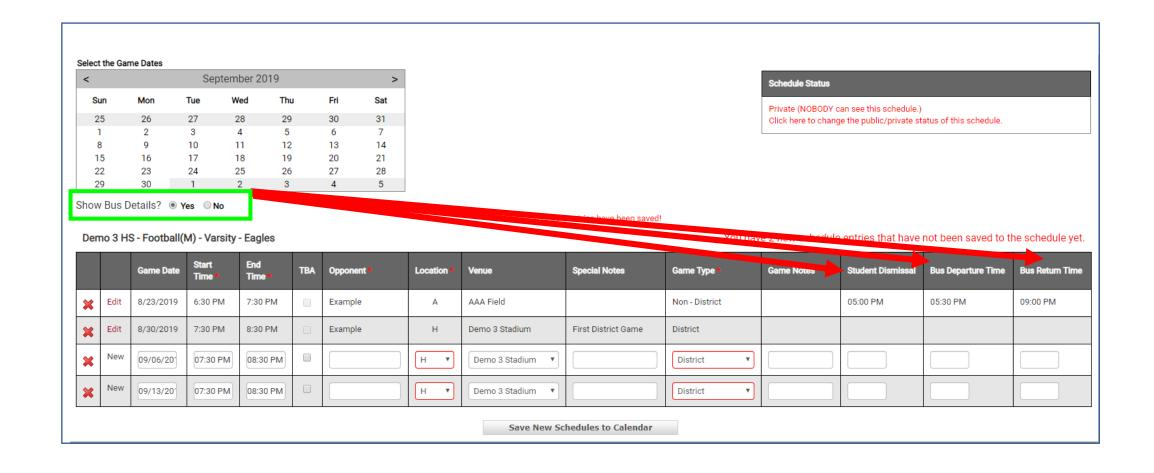
Game Type: Non-District, District, Tournament, Playoff, etc.

Game Notes will show up internally only – these will not appear on the schedule & are not required

Demo 3 HS - Football(M) - Varsity - Eagles You have 4 new schedule entries that have not been saved to the schedule										ved to the schedule yet.	
		Game Date	Start Time *	End Time *	ТВА	Opponent *	Location *	Venue	Special Notes	Game Type	Game Notes
×	New	08/23/20	06:30 PM	07:30 PM		Example	A •	AAA Field ▼		Non - District ▼	
×	New	08/30/20	07:30 PM	08:30 PM		Example	Н ▼	Demo 3 Stadium ▼	First District Game	District ▼	
×	New	09/06/20	07:30 PM	08:30 PM			Н ▼	Demo 3 Stadium ▼		District ▼	
×	New	09/13/20	07:30 PM	08:30 PM			Н	Demo 3 Stadium ▼		District ▼	
								Save New Schedules to Calendar			

Optional: To add Bus Details to the Game Schedule, select Yes Show Bus Details

Enter the Student Dismissal Time, Bus Departure Time, and Bus Arrival Time where applicable



If you are unable to complete your schedule all at one time you can save the data you have entered and log back in and finish the rest of the schedule at a later date/time.

To save games to the schedule, select **Save New Schedules to Calendar**

Games you have NOT saved will remain listed until all required fields have been entered and Saved.

To delete a game from the schedule select the red X next to the game you want to remove

To edit game details select Edit, make your changes, and select Save.

Demo 3 HS - Football(M) - Varsity - Eagles You have 2 new schedule entries that have not been saved to the schedule yet												_		
		Game Date	Start Time *	End Time *	ТВА	Opponent *	Location *	Venue	Special Notes	Game Type *	Game Notes	Student Dismissal	Bus Departure Time	Bus Return Time
×	Save	08/23/20	06:30 PM	07:30 PM		Example	A v	AAA Field ▼		Conferenc ▼		05:00 PM	05:30 PM	09:00 PM
×	Edit	8/30/2019	7:30 PM	8:30 PM		Example	Н	Demo 3 Stadium	First District Game	District				
×	New	09/06/20	07:30 PM	08:30 PM			Н •	Demo 3 Stadium ▼		District ▼				
×	New	09/13/20	07:30 PM	08:30 PM			Н 🔻	Demo 3 Stadium ▼		District ▼				
Save New Schedules to Calendar														

To view your game schedule hover your mouse over the Schedules Tab and select Schedules

Select Game Schedule, Your School, Sport, Level, and Team, Select Show

DO NOT MAKE YOUR SCHEDULE PUBLIC UNTIL IT IS 100% COMPLETE!

